## PRODUCT ID: 52297

Outdoor Blank-out LED Direct-view Sign

#### MODEL

TCL926DGG-180/120-277VAC



#### **DIMENSIONS**

9" H x 26" W x 5.5" D (est. 10.843 lbs)

### **CLASS**

CLASS: TCL Series

Control Method: Switch (not included) or external relay.

### **CONSTRUCTION**

Back Construction: 0.050" Lift-n-Shift Back

Cabinet: Corrosion resistant, extruded aluminum frame. 5.5" deep, mitered

Face Material: 1/8" impact resistant, smoke-tinted acrylic (5109)

Faces: Double Faced Sign Finish: Duranodic Bronze Mounting Channel: None

### **ELECTRICAL**

Flashing: Not Included Input Voltage: 120-277 VAC

Photodimming: None
UL/cUL Listed: Listed for wet locations

#### **MESSAGE**

Illumination: Super bright direct view LEDs. Message blanks out when off. Sign Messages: See message table below

<b>MESSAGE</b>		LED/COLOR	<b>HEIGHT</b>	<b>AMPS</b>
	OPEN	Green Wide Angle LED	6.0"	0.072-0.031
	OPEN	Green Wide Angle LED	6.0"	0.072-0.031

NOTE: Above messages are independently controlled.

#### **Directional Systems**

2201 W 50th St. Erie. PA 16509 Phone: (877) 827-8296




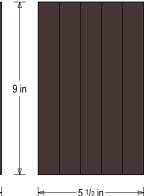
Fax: (877) 827-8291 Email: sales@directionalsystems.com Website: www.directionalsystems.com

# **Product View**


NOTE: Sign image may not exactly represent the finished product. For illustration purposes only.

### Side A





Side B



Frame Detail



10142024 | EMC<sup>2</sup>