PRODUCT ID: 30782

Outdoor Blank-out LED Direct-view Sign

MODEL TCL1818RG-175TS/12-24VDC



DIMENSIONS 18" H x 18" W x 2.5" D (est. 6.531 lbs)

CLASS CLASS: TCL Series Control Method: Switch (not included) or external relay.

CONSTRUCTION

Back Construction: 0.050" Lift-n-Shift Back Cabinet: 1-piece, corrosion resistant, extruded aluminum frame, 2.5" deep. Face Material: 1/8" impact resistant, smoke-tinted acrylic (5109) Faces: Single Faced Sign Finish: Duranodic Bronze Mounting Channel: None

ELECTRICAL

Flashing: Not Included Input Voltage: 12-24 VDC Photodimming: None UL/cUL Listed: Listed for wet locations

MESSAGE

Illumination: Super bright direct view LEDs. Message blanks out when off. Sign Messages: See message table below

MESSAGE LED/COLOR HEIGHT AMPS X Red Wide Angle LED 13.625" 0.067-0.433 Down Arrow Green Wide Angle LED 14.625" 1.267-0.633

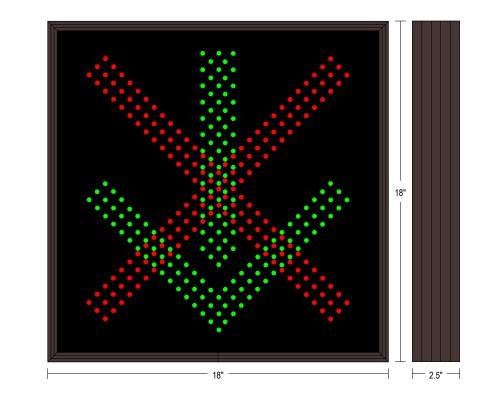
NOTE: Above messages are independently controlled.




Copyright (C) 2025 Directional Systems


Product View

NOTE: Sign image may not exactly represent the finished product. For illustration purposes only.



Sample Display Options





Frame Detail

